

# AVOCADO MONITORING World leading markets

www.fruitrop.com

fruitmarket@cirad.fr

Season 2022-23
November
2022



**ANNUAL DATA** 

TOTAL IMPORTS
January 2022 to November 2022

772 084 t

Source: Eurostat

**Comparison:** 

2021

+ 3 %

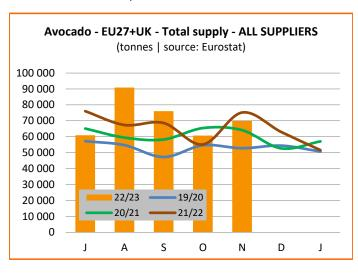
2020-21 average

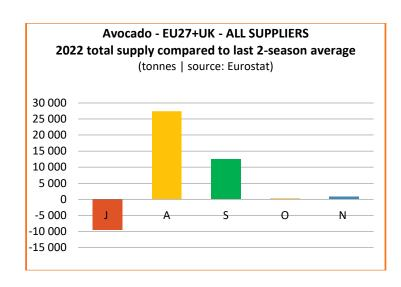
+ 7 %

#### **SEASON DATA**

Sources: Customs statistics, Eurostat

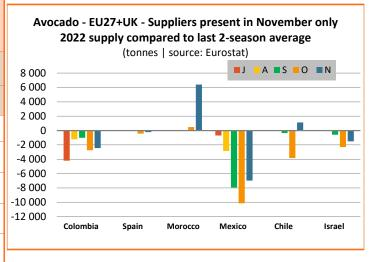
## July 2022 to November 2022





#### Main Suppliers present in November only

in tonnes	Cumulative July 22 to Nov 22	Comparison		
		2021	Last 2-season aver.	
Mexico	17 812	-52%	-62%	
Colombia	22 944	-38%	-34%	
Chile	33 884	-8%	-8%	
Spain	4 302	-17%	-13%	
Morocco	10 862	+116%	+173%	
Israel	9 340	-50%	-32%	





## **AVOCADO MONITORING World leading markets**

www.fruitrop.com

fruitmarket@cirad.fr

Season 2022-23 **November** 2022



# **UNITED STATES**

**ANNUAL DATA** 

**TOTAL IMPORTS** January 2022 to November 2022

992 486 t

Source: USDA

**Comparison:** 

2021

- 11 %

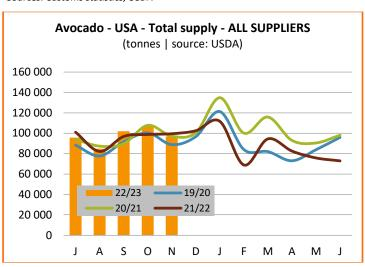
2020-21 average

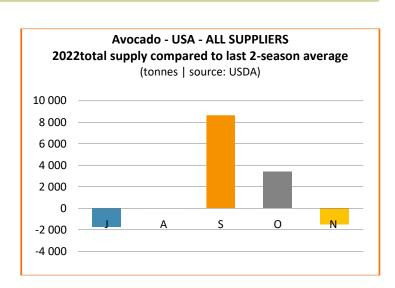
- 7%

#### **SEASON DATA**

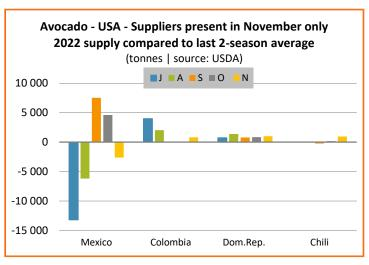
Sources: Customs statistics, USDA

## July 2022 to November 2022





Suppliers present in November only					
in tonnes	Cumulative July to Nov 22	Comparison			
		2021/22	Last 2-season aver.		
Mexico	400 357	+ 2 %	- 1 %		
Dom. Rep.	11 611	- 1 %	+ 41 %		
Chile	3 101	-11%	+ 41%		
Colombia	8 904	+ 373 %	+ 359 %		





# AVOCADO MONITORING World leading markets

www.fruitrop.com

fruitmarket@cirad.fr

Season 2022-23
November
2022



**ANNUAL DATA** 

TOTAL IMPORTS
January 2022 to November 2022

44 596 t

Source: Japanese Customs

**Comparison:** 

2021

- 37 %

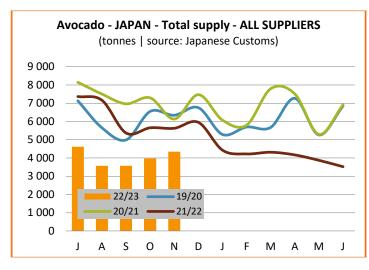
2020-21 average

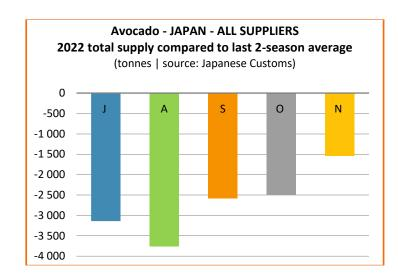
- 37 %

#### **SEASON DATA**

### July to November 2022

Sources: Customs statistics, Japanese Customs





Suppliers present in November only					
in tonnes	Cumulative July to No- vember 22	Comparison			
		2021/22	Last 2-season aver.		
Mexico	12 344	- 46%	+ 4 %		
USA	78	+100%	-34%		
Colombia	102	+183%	-8%		
Chili	21	-	-		

